

#### JOINT COMMITTEE ON APPROPRIATIONS | FEBRUARY 5, 2025

















# SOUTH DAKOTA BOARD OF REGENTS

- South Dakota's Six Public
   Universities + Two Special Schools
- Governing Board of nine Regents, including one Student Regent
- Two new presidents:
  - Steve Elliott,
     Black Hills State University
  - Dr. Brian Tande,
     South Dakota Mines
- BOR Budget by Fund Source
  - General Funds, Tuition and Fees, and Other Sources



### THANK YOU

## SOUTH DAKOTA PUBLIC UNIVERSITIES

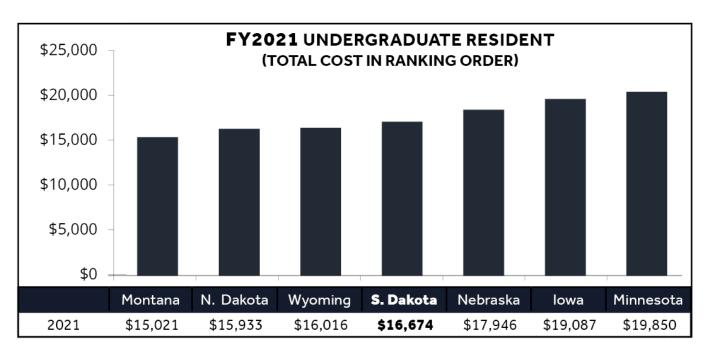
HAVE THE HIGHEST RETURN ON INVESTMENT IN THE COUNTRY Reported by University Business

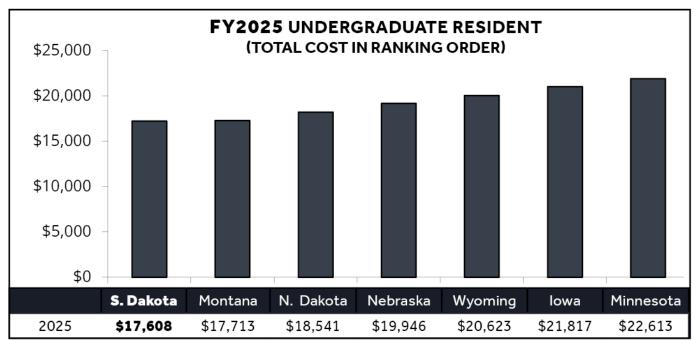
ON AVERAGE, SOUTH DAKOTA STUDENTS HOLD THE 2<sup>ND</sup> LOWEST STUDENT LOAN BALANCE IN THE NATION according to New York Fed Economic Research

SOUTH DAKOTA NAMED THE MOST AFFORDABLE STATE TO GET A COLLEGE DEGREE by Forbes

# TUITION FREEZE IMPACT 2021-2025 **REGIONAL FIVE-YEAR TOTAL COST INCREASE**

SD	МТ	ND	NE	WY	IA	MN
5.2%	17.9%	16.4%	11.1%	28.8%	14.3%	13.9%






#### TUITION FREEZE PARTNERSHIP | TOTAL ABSORBED BY UNIVERSITIES

FUND SOURCE	FY21	FY23	FY24	FY25* PROJECTED
Salary Policy for Fee-Funded Employees	\$796,568	\$1,640,386	\$2,634,593	\$1,021,683
CPI on Fee-Funded Operating Expenses	\$719,328	\$678,153	\$776,523	\$841,233
Cost Increases on Fee-Funded Operations Absorbed by Universities	\$1,515,896	\$2,318,539	\$3,411,116	\$1,862,916

**Total Ongoing Absorbed Over Four-Year Period\*** 

\$9,108,467





#### **ENROLLMENT TRENDING POSITIVE**

	HEADCOUNT	% CHANGE
2020	33,566	-2.8%
2021	33,445	-0.4%
2022	33,690	0.7%
2023	34,372	2.0%
2024	36,091	5.0%

#### FIRST-TIME UNDERGRADUATES

	HEADCOUNT	% CHANGE
2020	4,945	-4.8%
2021	4,898	-1.0%
2022	5,208	6.3%
2023	5,341	2.6%
2024	5,570	4.3%



#### RETAINING AND COMPLETING

SYSTEM RETENTION			
2020	80.5%		
2021	78.1%		
2022	83.7%		
2023	82.2%		
2024	82.8%		

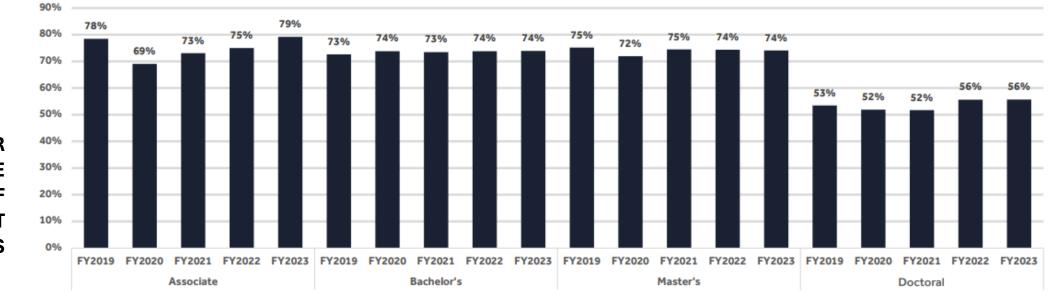
SYSTEM 6-YEAR COMPLETION			
2020	59.7%		
2021	61.6%		
2022	60.4%		
2023	61.2%		
2024	62.2%		

#### PLACEMENT AND OUTCOMES OF REGENTAL GRADUATES

GRAD YEAR	NONRESIDENT Distinct Grads Employed in SD	RESIDENT Distinct Grads Employed in SD
FY19	642	2,745
FY20	742	2,605
FY21	768	2,424
FY22	793	2,504
FY23	798	2,439



FIRST-YEAR
IN-STATE
PLACEMENT OF
RESIDENT
GRADUATES





# ENGAGEMENT AND OPPORTUNITIES

Since 2021, the **Opportunity Centers** have served as vibrant hubs where every student is welcomed, accepted, and provided with the necessary resources to thrive.

The new **Center for Civic Engagement** is the cornerstone of programming and participation for our public universities, allowing the Board of Regents to enhance activity in this crucial area.

#### TOP UNDERGRADUATE DEGREES AWARDED

**HEALTH PROFESSIONS** 

**BUSINESS AND RELATED** 

**ENGINEERING** 

**EDUCATION** 

**COMPUTER SCIENCE** 

738

633

424

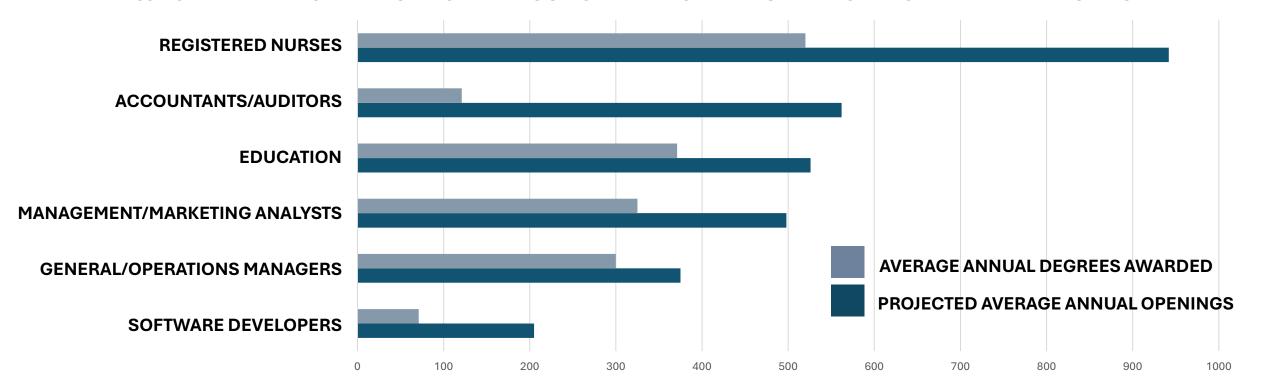
371

320



#### SOUTH DAKOTA'S TOP OCCUPATIONS

PROJECTED AVERAGE ANNUAL OPENINGS VS. AVERAGE ANNUAL DEGREES AWARDED BY SDBOR






#### **SENATE BILL 55 | 2021**

- Senate Bill 55 was a collaborative effort between the State Legislature and BOR
- The bill required BOR to form a Task Force to examine programmatic and administrative efficiencies across the six public universities
- This initiative ultimately resulted in the development of a new strategic plan for the university system

#### **SYSTEM EFFORTS**

- Shared Services: central HR, uniform operation system, shared cybersecurity measures, streamlined budget process
- Course enrollment management and new programming requests policy
- Ongoing evaluation of the BOR system to ensure optimal operation and identify improvement areas



- 2 million in base cuts across the system
- 9 million in maintenance and repair cuts across the system
- Totaling a proposed 3.5% budget reduction

## THANK YOU