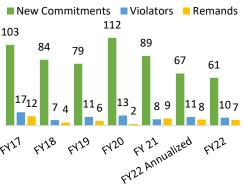




Yearly Juvenile Admissions



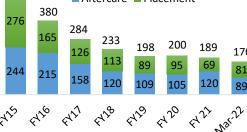
60.0%

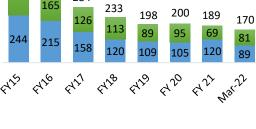
40.0%

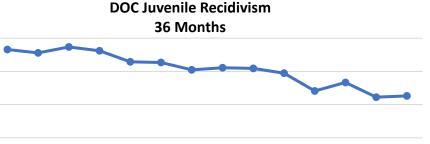
20.0%

0.0%





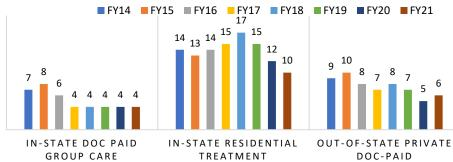




2005 2006 2007 2008 2009 2010 2011 2012 2013 2014 2015 2016 2017 2018

520

Average Length of Stay in Residential Placement* (Months)



^{*} In-state residential includes Intensive Residential Treatment (IRT) and Psychiatric Residential Treatment Facilities (PRTF)

Center for Juvenile Justice Reform working across systems of care • georgetown university •

\$15,895.86 **Bennett** \$8,288.83 \$34,955.49 **Brookings** \$55,081.99 **Brown** \$11,771.45 Brule **Butte** \$44,690.06 \$9,375.40 **Charles Mix** \$8,520.40 Clav **Codington** \$57,157.02 Davison \$23,060.80 Fall River \$7,410.63 \$477.07 Gregory Hughes \$32,653.23 Hyde \$2,356.19 Jackson \$1,116.33 \$9,609.31 Lake \$77,905.42 Lawrence \$44,278.04 Lincoln Lyman \$221.81 \$3,892.01 McCook Meade \$20,344.68 Mellette \$1,784.79 Miner \$1,031.49 Minnehaha \$325,427.51 \$4,010.66 Moody **Pennington** \$947,916.82 \$17,057.15 Roberts Stanley \$4,663.92 \$945.85 Sully \$3,635.08 Tripp \$24,136.78 Union Walworth \$7,004.20 \$15,184.37 **Yankton** Total \$1,822,525.71

6-Year Total

\$665.07

Challenges

- Deep-end dependency for beds and services
- Workforce issues with providers
- Schools and communities need upfront support and services