# South Dakota Health and Educational Facilities Authority

**BONDING COMMITTEE MEETING November 18, 2021** 

# SOUTH DAKOTA HEALTH AND EDUCATIONAL FACILITIES AUTHORITY

### **CONTENTS**

The Authority	1
Authority members and staff	2
Revenue bond index charts	3
New projects financed	5
Projected Savings for the School District State Aid Credit Enhancement Program	7
Outstanding bonds as of June 30, 2021	13
Map of healthcare projects financed	14
Map of educational projects financed	16
Listing of Authority projects financed	18
Schedule of assisted projects financed	28

### THE AUTHORITY

The Authority is a body politic and corporate and public instrumentality of the State of South Dakota created by Chapter 1-16A of the South Dakota Codified Laws (the Act). The purpose of the Authority is to (i) assist private nonprofit health and educational institutions in South Dakota in the construction, acquisition, financing and refinancing of projects to be undertaken for health care and higher education programs, (ii) assist South Dakota school districts in the State Aid Intercept program, (iii) finance capital improvements for vocational education, (iv) assist public bodies in the financing of real property, equipment or other personal property and (v) assist public bodies, health institutions and educational institutions in the investment of funds intended for use or application in connection with any purpose, project or program authorized by the Act.

Under the Act, the Authority is authorized and empowered, among other things: to issue bonds, notes and other obligations for any of its corporate purposes and to refund the same; to charge and collect rates, rents, fees and charges for the use of projects or for services furnished by facilities in relation thereto; to construct, reconstruct, renovate, replace, maintain, repair, operate, lease or regulate projects for participating health institutions or participating educational institutions and to enter into contracts for the management or operation of projects; to refinance indebtedness of participating health institutions or participating educational institutions incurred with respect to the construction or acquisition of facilities by such institutions; to establish or cause to be established rules and regulations for the use of projects; to receive in relation to a project, loans or grants from any public agency or other source; to make loans to participating health institutions or participating educational institutions for costs of projects; to mortgage any project and the site thereof for the benefit of the holders of bonds issued to finance such project; and to do all things necessary or convenient to carry out the purpose of the Act.

The Act provides that the Authority shall consist of seven members serving five-year terms who shall be appointed by the Governor. All members of the Authority serve without compensation but are entitled to reimbursement for actual or necessary expenses incurred in the performance of their duties under the Act. The Authority annually elects one member to serve as Chairman, one member to serve as Vice Chairman and one member to serve as Treasurer.

The borrower selects the investment underwriter, and directs the investment of the cash pursuant to eligible investments.

The Authority selects bond counsel.

### **MEMBERS AND STAFF**

# SOUTH DAKOTA HEALTH AND EDUCATIONAL FACILITIES AUTHORITY

Norbert Sebade, Rapid City

Chairman

David F. Fleck, Yankton

Vice Chairman

David Timpe, Hartford

Treasurer

Roberta Ambur, Yankton

William F. Lynch, Pierre

Donald E. Scott, PhD, Sioux Falls

James Scull, Jr., Rapid City

**Donald A. Templeton** – Executive Director and Secretary

**Vance Goldammer** – General Legal Counsel Redstone Law Firm, LLP, Sioux Falls, SD

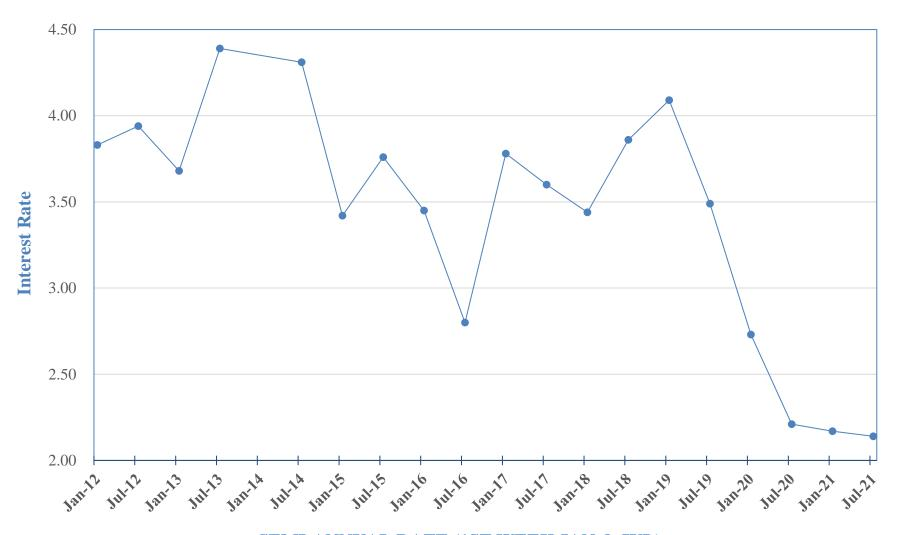
**Dustin Christopherson** – Associate Director

**Steve Corbin** – Finance Officer

Michael Jost – Accountant

**Trish Sargent** – Administrative Assistant

## Bond Buyer's 20-Bond General Obligation Index Interest Rated from 2012 to 2021



SEMI-ANNUAL DATE (1ST WEEK JAN & JUL)

**20 YR GO Bonds** 

4

# **Bond Buyer's 20-Bond General Obligation Index**

**October 15, 2020 through October 28, 2021** 



### **NEW PROJECTS FINANCED**

For the Period November 17, 2020

through

**November 18, 2021** 

### Westhills Village Retirement Community Series 2021 In Rapid City



Amount: \$14,250,000

Dated: June 24, 2021

Lender: Public Offering

Terms: True Interest Cost of 2.43% for 20 years.

Rated: Standard & Poor's A+

Project: The Series 2021 bonds were used to finance the following:

• \$6,875,000 in refunding bonds was used to currently refund outstanding Series 2012 Bonds with \$1,942,057 in present value savings.

• \$7,375,000 in new money bonds to finance a new geothermal heating and cooling system at Clarkson Health Care Facility, a new boiler at Westhills Village, and other miscellaneous capital projects to the Corporation's facilities, plus engineering and planning expenses with respect to undeveloped 20.89 acres of land owned by the Corporation.

Source of Repayment: Payments from Westhills Village Retirement Community

	School <u>District</u>	Issue <u>Date</u>	<u>Series</u>	Principal Payment	1st Interest Payment	<u>Project</u>	Par <u>Amount</u>	Estimated Savings
1	Canton	9/15/2016	Canton School District 41-1, South Dakota General Obligation Bonds, Series 2016A	December 1	6/1/2017	Performing Arts Center	7,200,000	100,000
2	Bridgewater/Emery	9/15/2016	Bridgewater-Emery School District 30-3, South Dakota Limited Tax General Obligation Certificates, Series 2016A	August 1	2/1/2017	Gymnasium, Track, and Improvements to the Football Stadium	4,520,000	75,000
3	Harrisburg	9/27/2016	Harrisburg School District 41-2, South Dakota Limited Tax General Obligation Certificates, Series 2016A	August 1	2/1/2017	Land Purchase	2,955,000	40,000
4	Oglala Lakota	10/28/2016	Oglala Lakota School District 65-1, South Dakota Enhanced Payment Obligations Steve Hogie - Vice President First Bank and Trust 605-696-2255	Feb, May, Aug, Nov 1	2/1/2017	Refinancing of 2013 Debt	14,556,654	3,000,000
5	Meade	12/15/2016	Meade School District 46-1, South Dakota Limited Tax General Obligation Capital Outlay Certificates, 2016A	August 1	8/1/2017 \$	Summerset Middle School	9,645,000	150,000
6	Gayville-Volin	12/29/2016	Gayville-Volin School District 63-1, South Dakota General Obligation Bonds, 2016	August 1	8/1/2017	Addition to Existing School	2,650,000	16,500
7	Canton	1/5/2017	Canton School District 41-1, South Dakota Limited Tax General Obligation Capital Outlay Certificates, 2017A	December 1	6/1/2017	Performing Arts Center	4,175,000	75,000
8	Redfield	1/6/2017	Redfield School District 56-4, South Dakota Limited Tax General Obligation Capital Outlay Certificates, 2017A	August 1	8/1/2017	New K-12 Building and Series 2012 refunding	7,870,000	160,000 25,000
9	Bison	2/1/2017	Bison School District 52-1, South Dakota Limited Tax Capital Outlay Certificates, 2017 * Bison School District did not have a financing avenue in place before so the savings provided by the program is undetermined.	February/August 1 they entered into the Stat	2/1/2019 e Aid Intercept Program	New K-12 Building	4,350,000	Undetermined*
10	Meade	2/15/2017	Meade School District 46-1, South Dakota Limited Tax General Obligation Capital Outlay Certificates, 2017A	August 1	8/1/2017 \$	Summerset Middle School	9,670,000	150,000
11	Mitchell	3/1/2017	Mitchell School District 17-2, South Dakota Limited Tax General Obligation Refunding Certificates, 2017	February/August 1	2/1/2018	Refinancing of 2009 Debt	4,240,000	15,000
12	Harrisburg	5/3/2017	Harrisburg School District 41-2, South Dakota General Obligation Refunding Bonds, Series 2017	August 1	8/1/2017	Refinancing of 2012 Debt	15,000,000	204,000
13	Sioux Valley	4/12/2017	Sioux Valley School District 5-5, South Dakota Limited Tax General Obligation Certificates, 2017	December 15	12/15/2017	Elementary School Addition	4,065,000	36,730
14	Madison	6/6/2017	Madison School District 39-2, South Dakota General Obligation Refunding Bonds, Series 2017	August 15	8/15/2017	Refinancing of 2011 Debt	5,250,000	40,000
15	Bon Homme	6/15/2017	Bon Homme School District 04-2, South Dakota Limited Tax General Obligation Capital Outlay Certificates, 2017	December 1	12/1/2017	Construct, rehab, and equip facilities.	2,865,000	25,000
16	Freeman	7/13/2017	Freeman School District 33-1, South Dakota Limited Tax General Obligation Refunding Bonds, 2017	August 1	8/1/2017	Refinancing of 2012 Debt	2,450,000	7,600

7

	School District	Issue Date	Series	Principal Payment	1st Interest Payment	Project	Par Amount	Estimated Savings
17	Scotland	8/15/2017	Scotland School District 4-3, South Dakota Limited Tax	August 1		uxiliary Gymnasium	1,340,000	25,000
18	Belle Fourche	8/15/2017	Belle Fourche School District 9-1, South Dakota Limited Tax General Obligation Certificates, Series 2017	August 1	2/1/2018	New Tech Center	5,975,000	80,000
19	Lennox	8/29/2017	Lennox School District 41-4, Limited Tax Capital Outlay Refunding Certificates, Series 2017A	August 1	2/1/2018	Partially Refund 2010B Debt	2,400,000	20,500
20	Lennox	8/29/2017	Lennox School District 41-4, Limited Tax Capital Outlay Refunding Certificates, Series 2017B	August 1	2/1/2018	Partially Refund 2014A Debt	3,150,000	29,500
21	Rapid City	9/20/2017	Rapid City Area School District 51-4, Limited Tax General Obligation Capital Outlay Refunding Certificates, Series 2017A	August 1	2/1/2018	Partially Refund 2010A Debt	9,475,000	50,000
22	Menno	9/20/2017	Menno School District 33-2, Limited Tax General Obligation Capital Outlay Certificates, Series 2017	August 1	2/1/2018	New Classrooms	3,495,000	95,000
23	Andes Central	9/20/2017	Andes Central School District 11-1, Enhanced Payment Obligation	June 1	6/1/2018	New High School	9,500,000	Undetermined*
24	Kadoka	9/20/2017	Kadoka Area School District 35-2, South Dakota Limited Tax General Obligation Certificates, 2017	August 1	2/1/2018 No	ew Gymnasium and Fitness Center	4,000,000	40,000
25	Leola	10/2/2017	Leola School District 44-2, Capital Outlay Certificates, Series 2017	August 1	2/1/2018	Partially Refund Series 2012	2,720,000	30,000
26	McCook Central	10/5/2017	McCook Central School District 43-7 General Obligation Refunding Bonds, Series 2017	August 1	2/1/2018	Advance Refund Series 2014	2,525,000	27,500
27	McCook Central	10/12/2017	McCook Central School District 43-7, Limited Tax Capital Outlay Refunding Certificates, Series 2017	August 1	2/1/2018	Advance Refund Series 2014	3,815,000	42,500
28	Harrisburg	10/12/2017	Harrisburg School District 41-2, South Dakota General Obligation Refunding Bonds, Series 2017	August 1	2/1/2018	Refunding of Series 2012	7,680,000	48,000
29	Tea	11/1/2017	Tea Area School District 41-5, General Obligation Bonds, Series 2017	August 1	2/1/2018	New Elementary	9,560,000	239,000
30	Brandon Valley	11/9/2017	Brandon Valley School District 49-2, General Obligation Refunding Bonds Series 2017	August 1	2/1/2018	Advance Refund Series 2013	5,165,000	34,000
31	Sioux Falls	11/16/2017	Sioux Falls School District 49-5, Limited Tax Capital Outlay Refunding Certificates, Series 2017A	August 1	2/1/2018	Advance Refund Series 2009B	10,990,000	82,710
32	Sioux Falls	11/16/2017	Sioux Falls School District 49-5, Limited Tax Capital Outlay Refunding Certificates, Series 2017B	August 1	2/1/2018	Advance Refund Series 2011	20,235,000	152,290
33	Brandon Valley	11/22/2017	Brandon Valley School District 49-2, Limited Tax Capital Outlay Refunding Certificates Series 2017	August 1	2/1/2018	Advance Refund Series 2014	4,600,000	30,000
34	Sioux Falls	11/28/2017	Sioux Falls School District 49-5, Limited Tax Capital Outlay Refunding Certificates, Series 2017C	August 1	2/1/2018	Advance Refund Series 2013	34,955,000	288,000
35	Alcester-Hudson	12/14/2017	Alcester-Hudson School District 61-1, General Obligation Bonds Series 2017	August 1	2/1/2018	Elementary Addition	6,905,000	170,000
36	Jones County	12/15/2017	Jones County School District 37-3, Limited Tax General Obligation Capital Outlay Certificates Series 2017	August 1	2/1/2018	New Classrooms	3,470,000	70,000

 $\infty$ 

ı.	-	•

	School <u>District</u>	Issue <u>Date</u>	<u>Series</u>	Principal Payment	1st Interest Payment	<u>Project</u>	Par <u>Amount</u>	Estimated <u>Savings</u>
37	Florence	12/20/2017	Florence School District 14-1, General Obligation Refunding Bonds Series 2017	December 1	6/1/2018	Advance Refund Series 2014	2,575,000	59,000
38	Huron	12/21/2017	Huron School District 2-2, General Obligation Refunding Bonds, Series 2017	August 1	2/1/2018	Crossover Refund Series 2013 GO	9,260,000	97,000
39	Rapid City	12/28/2017	Rapid City Area School District 51-4, Limited Tax General Obligation Capital Outlay Refunding Certificates, Series 2017B	January 1	7/1/2018	Partially Refund 2010A Debt	16,310,000	40,000
40	Watertown	12/28/2017	Watertown School District 14-4, Limited Tax Capital Outlay Refunding Certificates, Series 2017	August 1	2/1/2018	Crossover Refund Series 2014 Debt	8,865,000	104,500
41	Tea	2/20/2018	Tea Area School District 41-5, General Obligation Refunding Bonds, Series 2018	August 1	8/1/2018	Refund Series 2009B	3,000,000	34,635
42	Wessington Springs	3/27/2018	Wessington Springs School District 36-2, General Obligation Bonds, Series 2018	August 1	8/1/2018	High School Improvements	3,500,000	40,000
43	Hamlin	4/18/2018	Hamlin School District 28-3, Limited Tax General Obligation Refunding Certificates, Series 2018 Bonds, Series 2018	August 1	2/1/2019	Refund Series 2010A	1,680,000	15,310
44	Mitchell	5/24/2018	Mitchell School District 17-2, South Dakota Limited Tax General Obligation Certificates, 2018	February/August 1	2/1/2019	Track Resurfacing and New Turf on Football Field	1,230,000	23,094
45	Brookings	8/16/2018	Brookings School District 05-1, South Dakota Limited Tax Capital Outlay Certificates, 2018	February/August 1	2/1/2019	Various Elementary and Middle School Projects	23,170,000	280,000
46	Ethan	9/27/2018	Ethan School District No. 17-1, South Dakota Limited Tax Capital Outlay Certificates, Series 2018	August 1	2/1/2019	Gymnasium Project	1,935,000	45,000
47	Tea	11/6/2018	Tea Area School District 41-5, Limited Tax General Obligation Certificates, Series 2018	August 1	8/1/2019	Frontier Elementary School Addition	6,010,000	223,424
48	Lennox	12/12/2018	Lennox School District 41-4, Limited Tax Capital Outlay Refunding Certificates, Series 2018	August 1	8/1/2019	Elementary School Renovation and Addition	7,800,000	\$100,000
49	Sioux Falls	12/13/2018	Sioux Falls School District 49-5, General Obligation Bonds, Series 2018A	August 1	8/1/2019	New Schools and New Expansions	135,645,000	1,170,871
50	Tea	1/10/2019	Tea Area School District 41-5, General Obligation Bonds, Series 2019	August 1	8/1/2019	New Elementary School	4,150,000	136,957
51	Harrisburg	3/7/2019	Harrisburg School District 41-2, South Dakota General Obligation Refunding Bonds, Series 2019	August 1	8/1/2019	New Elementary and Various Improvements	36,660,000	763,405
52	Lyman	4/15/2019	Lyman School District 42-1, Limited Tax General Obligation Capital Outlay Certificates Series 2019	August 1	8/1/2020	New Gym and Elementary Addition	2,280,000	80,000
53	Milbank	5/1/2019	Milbank School District 25-4, General Obligation Bonds, Series 2019	August 1	8/1/2020	New Elementary School	15,615,000	300,000
54	Huron	5/1/2019	Huron School District 2-2, Limited Tax General Obligation Bonds, Series 2019	August 1	2/1/2020	Capital Improvements, New Shop, and Remodel	6,525,000	130,000

-
-

55	School <u>District</u> Baltic	Issue <u>Date</u> 5/1/2019	Series  Baltic School District 49-1, General Obligation Refunding Bonds, Series 2019	Principal Payment 1-Dec	1st Interest Payment 12/1/2019	<b>Project</b> Refinancing	Par <u>Amount</u> 2,500,000	Estimated Savings 41,566
56	Andes Central	5/6/2019	Andes Central School District 11-1, Enhanced Payment Obligation Refinancing, 2019	15th of each month	12/1/2020	Refinancing (New High School)	9,500,000	Undetermined*
57	Hamlin	7/11/2019	Hamlin School District 28-3, Limited Tax General Obligation Certificates, Series 2019	August 1	2/1/2020	Classroom Additions and a New CTE Lab	3,440,000	116,109
58	Alcester-Hudson	7/24/2019	Alcester-Hudson School District 61-1, Limited Tax General Obligation Certificates, Series 2019	August 1	2/1/2020	Elementary Addition	550,000	26,208
59	Oglala Lakota	8/30/2019	Oglala Lakota School District 65-1, South Dakota Enhanced Payment Obligations, 2019 Branch Banking and Trust Company	August 1	8/1/2020	CTE High School and Refund 2016	27,500,000	2,000,000
60	Custer	10/8/2019	Custer School District 16-1, Limited Tax Capital Outlay Refunding Certificates, 2019	August 1	2/1/2020	Current Refund Series 2011	1,875,000	10,000
61	Harrisburg	10/9/2019	Harrisburg School District 41-2, South Dakota General Obligation Refunding Bonds, Series 2019B	August 1	2/1/2020	Current Refund Series 2010B and Series 2014	11,850,000	200,000
62	Rapid City	11/7/2019	Rapid City Area School District 51-4, Limited Tax General Obligation Capital Outlay Refunding Certificates, Series 2019	August 1	8/1/2020	Current Refund Series 2012A and Series 2012B	11,940,000	1,010,572
63	Sioux Falls	11/13/2019	Sioux Falls School District 49-5, Limited Tax General Obligation Refunding Certificates, Series 2019	August 1	8/1/2020	Current Refund Series 2010 and Series 2012	14,745,000	521,082
64	Brandon Valley	11/13/2019	Brandon Valley School District 49-2, General Obligation Bonds Series 2019	August 1	2/1/2020	New Elementary School Land for Future School	15,525,000	105,000
65	Harrisburg	12/17/2019	Harrisburg School District 41-2, South Dakota General Obligation Refunding Bonds, Series 2019C	August 1	2/1/2020	Current Refund Series 2015 General Obligation Bonds	5,500,000	20,000
66	Brookings	1/29/2020	Brookings School District 05-1, South Dakota General Obligation Refunding Bonds, Series 2020	August 1	8/1/2020	Current Refund Series 2015 General Obligation Bonds	3,370,000	14,673
67	Deubrook	3/31/2020	Duebrook School District 05-6, South Dakota Limited Tax Capital Outlay Refunding Certificates, Series 2020	August 1	8/1/2020	Current Refund Series 2013 General Obligation Certificates	925,000	8,100
68	Dell Rapids	5/6/2020	Dell Rapids School District 49-3, South Dakota Limited Tax Capital Outlay Certificates, 2020	August 1	8/1/2020	Middle School/High School Renovations	3,755,000	65,000
69	Sioux Valley	5/14/2020	Sioux Valley School District 05-5, South Dakota Limited Tax General Obligation Refunding Certificates, 2020	December 15	6/15/2021	Current Refund Series 2013 General Obligation Bonds	2,565,000	27,472
70	Waverly	5/15/2020	Waverly School District 14-5, Limited Tax General Obligation Capital Outlay Refunding Certificates Series 2020	August 1	8/1/2020	Current Refund Series 2015 General Obligation Certificates	2,430,000	293,560
71	Tri-Valley	6/18/2020	Tri-Valley School District 49-6, Limited Tax Capital Outlay Certificates Series 2020	August 1	2/1/2021	Pre K and Kindergarten School Building in Crooks	8,650,000	150,000
72	Andes Central	6/30/2020	Andes Central School District 11-1, Enhanced Payment Obligation Refinancing, 2020	August 1	2/1/2021	Refinancing (New High School)	9,500,000	1,100,000

73	School <u>District</u> West Central	Issue <u>Date</u> 7/14/2020	Series West Central School District 49-7, General Obligation Refunding Bonds Series 2020	Principal Payment August 1	1st Interest Payment 2/1/2021	Project Current Refund Series 2015 General Obligation Ref Bonds	Par <u>Amount</u> 4,270,000	Estimated Savings 30,000
74	Hanson	7/15/2020	Hanson School District 30-1, Limited Tax Capital Outlay Refunding Certificates Series 2020	August 1	2/1/2021	Current Refund Series 2015 Capital Outlay Ref Certificates	820,000	10,000
75	Elkton	8/4/2020	Elkton School District 5-3, Limited Tax Capital Outlay General Obligation Certificates Series 2020	August 1	2/1/2021	School Addition and Remodel	2,920,000	61,702
76	Canistota	8/11/2020	Canistota School District 43-1, Limited Tax General Obligation Certificates Series 2020	August 1	2/1/2021	New Gym and Commons and a Preschool Room	3,190,000	53,000
77	Watertown	9/9/2020	Watertown School District 14-4, Limited Tax Capital Outlay Certificates Series 2020	August 1	2/1/2021	High School Remodel	12,740,000	150,000
78	Willow Lake	9/15/2020	Willow Lake School District 12-3, Limited Tax General Obligation Refunding Certificates Series 2020	August 1	8/1/2021	Current Refund Series 2015A LTGOCO Certificates	2,665,000	100,000
79	Mclaughlin	9/22/20020	McLaughlin School District 15-2, Private Placement Truist Bank Series 2020	August 1		Current Refund Series 2011A Participation Bonds	2,407,152	550,000
80	Ipswich	11/3/2020	Ipswich School District 22-6, Limited Tax General Obligation Capital Outlay Refunding Certificates Series 2020	February 1/August 1	8/1/2021	Current Refund Series 2013 and 2015	6,030,000	85,000
81	Pierre	11/3/2020	Pierre School District 32-2, Taxable Limited Tax General Obligation Capital Outlay Refunding Certificates Series 2020	August 1	8/1/2021	Refund Series 2014	7,585,000	175,000
82	Rapid City	11/3/2020	Rapid City Area School District 51-4, Taxable Limited Tax General Obligation Capital Outlay Refunding Certificates, Series 2020	August 1	8/1/2021	Refund Series 2011B and 2014A and Series 2012B	14,610,000	175,000
83	Garretson	11/17/2020	Garretson School District 49-4, Limited Tax Capital Outlay Refunding Certificates Series 2020	August 1	2/1/2021	Refund Series 2013, 2014, 2015	1,275,000	4,750
84	Beresford	11/25/2020	Beresford School District 61-2, Limited Tax Capital Outlay Refunding Certificates Series 2020	August 1	2/1/2021	Refund Series 2014	1,205,000	2,600
85	Hanson	1/20/2021	Hanson School District 30-1, Limited Tax Capital Outlay Refunding Certificates Series 2021	August 1	8/1/2021	Refund Series 2016	2,025,000	20,000
86	Chamberlain	2/4/2021	Chamberlain School District 07-1, Limited Tax Capital Outlay Refunding Certificates Series 2021	August 1	8/1/2021	Refund Series 2016	2,720,000	45,000
87	Huron	2/23/2021	Huron School District 2-2, Limited Tax General Obligation Bonds, Series 2021	August 1	8/1/2021	Refund Series 2013	6,705,000	135,837
88	Sioux Falls	2/23/2021	Sioux Falls School District 49-5, South Dakota Taxable Limited Tax Capital Outlay Refunding Certificates Series 2021	August 1	8/1/2021	Refund Series 2015	10,000,000	57,680
89	Parker	3/3/2021	Parker School Distrrict 60-4, South Dakota Limited Tax Capital Outlay Certificates, 2021	August 1	8/1/2021	School Addition and Remodel and New Auxiliary Gym	5,270,000	59,592
90	Mitchell	3/23/2021	Mitchell School District 17-2, South Dakota Limited Tax General Obligation Refunding Certificates, 2021	February/August 1	8/1/2021	Refund Series 2015	10,955,000	110,076
91	Gettysburg	5/14/2021	Gettysburg School District 53-1, Private Placement Truist Bank Series 2021	December 15	9/15/2021	Refund Series 2013	5,538,865	1,383,192

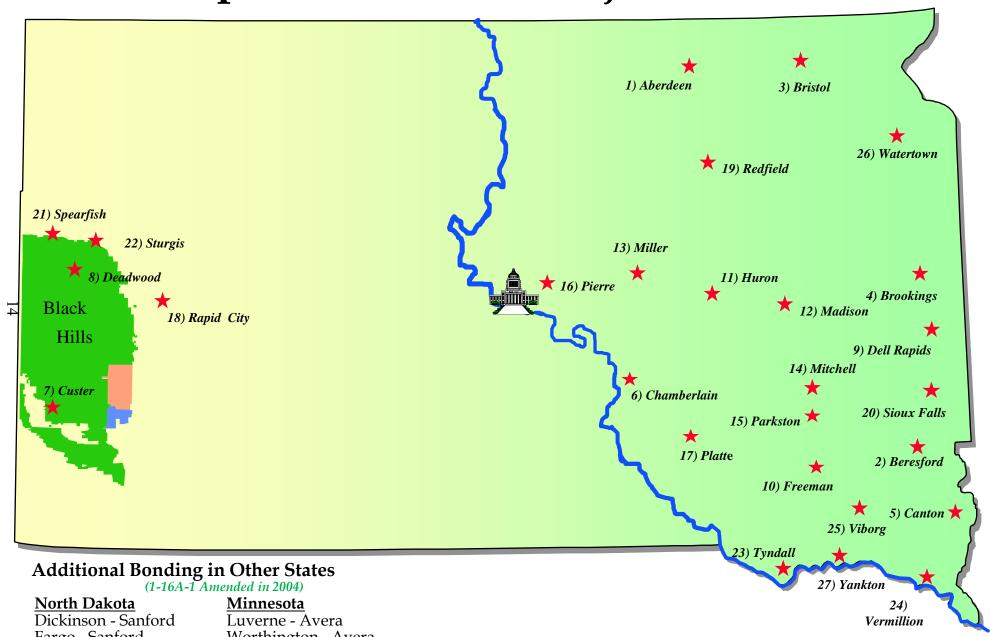
	_	-
-		,
	$\sim$	

92	School <u>District</u> Aberdeen	Issue <u>Date</u> 6/3/2021	Series  Aberdeen School District 6-1, South Dakota Limited Tax General Obligation Refunding Certificates, 2021	Principal Payment February/August 1	1st Interest Payment 8/1/2021	<u>Project</u> Refund Series 2015	Par <u>Amount</u> 5,985,000	Estimated Savings 434,655
93	Sioux Falls	6/8/2021	Sioux Falls School District 49-5, South Dakota General Obligation Refunding Taxable Bonds, 2021	February/August 1	8/1/2021	Refund Series 2018	159,060,000	7,000,000
94	Deubrook	6/10/2021	Deubrook Area School District 5-6, South Dakota Limited Tax General Obligation Certificates, 2021	February/August 1	8/1/2021	New Classrooms and Gym and Football Field Improvements	2,975,000	43,599
95	Tea	6/29/2021	Tea Area School District 41-5, Limited Tax General Obligation Certificates, Series 2021	August 1		Construction of transportation building, parking lot, band room, and land purchase	2,960,000	\$23,336
96	West Central	7/28/2021	West Central School District 49-7, Limited Tax Capital Outlay Refunding Certificates Series 2021B	August 1	2/1/2022	Refund Series 2016	2,545,000	15,594
97	Brookings	7/29/2021	Brookings School District 05-1, South Dakota Limited Tax Capital Outlay Refunding Certificates, 2021	August 1	2/1/2022	Refund Series 2018	16,210,000	334,993
98	Corsic-Stickney	8/18/2021	Corsica-Stickney School District 23-3, Limited Tax General Obligation Bonds Series 2021	August 1	2/1/2022	Construction additions to Corsica and Stickney sites	5,325,000	150,000
99	Hot Springs	8/24/2021	Hot Springs School District 23-2, Limited Tax General Obligation Certificates Series 2021	August 1	2/1/2022	Construction and renovation projects	3,160,000	48,649
100	Harrisburg	9/16/2021	Harrisburg School District 41-2, South Dakota General Obligation Refunding Bonds, Series 2021	February/August 1	2/1/2022	New middle school, new freshman academy and	65,170,000	350,000
101	Gayville-Volin	10/5/2021	Gayville-Volin School District 63-1, South Dakota General Obligation Refunding Bonds, 2021	August 1	2/1/2022	Refund Series 2016	2,200,000	39,222
102	Burke	11/2/2021	Burke School District 26-2, South Dakota Limited Tax General Obligation Certificates, Series 2021	August 1	8/1/2022	Renovation and equipping new and existing facilities	2,970,000	38,148
In	Progress:				Totals		976,897,671	26,285,623
103	Lennox	12/16/2021	Lennox School District 41-4, Limited Tax Capital Outlay Refunding Certificates, Series 2021	August 1	2/1/2022	Refund Sereis 2017 A & B	11,545,000	
104	Warner	12/16/2021	Warner School District 6-5, South Dakota Limited Tax General Obligation Refunding Certificates, Series 2021	August 1	2/1/2022	Refund Series 2014	1,515,000	11,916
Totals with estimated future closings					989,957,671	\$26,297,539		

### South Dakota Health and Educational Facilities Authority Bonds Outstanding June 30, 2021

BONDS	6.3	O/S 30.2021
AVERA HEALTH SERIES 2012B	\$	109,230,000
AVERA HEALTH SERIES 2014A		58,750,000
AVERA HEALTH SERIES 2017		222,415,000
AVERA HEALTH SERIES 2019A		43,850,000
AVERA HEALTH SERIES 2019B		95,040,000
DAKOTA HOSPITAL ASSOCIATION SERIES 1997		2,330,000
DELLS AREA HEALTH CENTER SERIES 2000		1,505,000
LIFESCAPE SERIES 2017		3,975,000
PRAIRIE LAKES HCS SERIES 2017		27,845,000
MONUMENT HEALTH SERIES 2017		201,135,000
MONUMENT HEALTH SERIES 2020A		127,620,000
MONUMENT HEALTH SERIES 2020B		26,285,000
SIOUX VALLEY HOSPITAL SERIES 1997-UP		645,000
SIOUX VALLEY HOSPITAL SERIES 2004B		13,325,000
SANFORD HEALTH SERIES 2012A		17,080,000
SANFORD HEALTH SERIES 2012B		26,620,000
SANFORD HEALTH SERIES 2012C		1,925,000
SANFORD HEALTH SERIES 2012D		30,090,000
SANFORD HEALTH SERIES 2012E		120,000,000
SANFORD HEALTH SERIES 2014A		52,000,000
SANFORD HEALTH SERIES 2014B		169,020,000
SANFORD HEALTH SERIES 2015		159,560,000
SANFORD HEALTH SERIES 2016		30,000,000
UNIVERSITY OF SIOUX FALLS SERIES 2020A		6,643,389
UNIVERSITY OF SIOUX FALLS SERIES 2020B		6,168,861
UNIVERSITY OF SIOUX FALLS SERIES 2020C		2,847,167
UNIVERSITY OF SIOUX FALLS SERIES 2020D		1,423,583
VOCATIONAL ED PROGRAM SERIES 2010C		10,290,000
VOCATIONAL ED PROGRAM SERIES 2011A		19,580,000
VOCATIONAL ED PROGRAM SERIES 2012A		13,950,000
VOCATIONAL ED PROGRAM SERIES 2015A		20,310,000
VOCATIONAL ED PROGRAM SERIES 2015B		13,200,000
VOCATIONAL ED PROGRAM SERIES 2015C		14,540,000
WESTHILLS VILLAGE RETIREMENT SERIES 2012		8,045,000
WESTHILLS VILLAGE RETIREMENT SERIES 2014		6,425,000
WESTHILLS VILLAGE RETIREMENT SERIES 2017		15,605,000
WESTHILLS VILLAGE RETIREMENT SERIES 2021 TOTAL BONDS OUTSTANDING	\$ 1	14,250,000

# South Dakota Health and Educational Facilities Authority Map of Healthcare Projects Funded



Fargo - Sanford Hillsboro - Sanford

Worthington - Avera Bemidji - Sanford Thief River Falls - Sanford

### 1) Aberdeen

Avera St. Luke's

Northeastern Mental Health Center

Bethesda Home of Aberdeen

### 2) Beresford

Bethesda Nursing Home

### 3) Bristol

**Sundial Manor** 

### 4) Brookings

United Retirement Center

### 5) Canton

Canton-Inwood Hospital

### 6) Chamberlain

Chamberlain Home for the Elderly Mid-Dakota Hospital

### 7) Custer

**Custer Community Hospital** 

### 8) Deadwood

Northern Hills Hospital

### 9) Dell Rapids

Dells Area Health Center

### 10) Freeman

Freeman Community Hospital

### 11) Huron

Huron Regional Medical Center

### 12) Madison

Bethel Lutheran Home

### 13) Miller

Hand County Hospital

### 14) Mitchell

Avera Queen of Peace

### 15) Parkston

Avera St. Benedict Hospital

### 16) Pierre

Avera St. Mary's Healthcare Center

### 17) Platte

Platte Community Hospital

### 18) Rapid City

Black Hills Workshop

Children's Care Hospital & School

Regional Health

Westhills Village Retirement Community

### 19) Redfield

Eastern Star

### 20) Sioux Falls

Avera McKennan

Avera Prince of Peace

Bethany Lutheran Home

Children's Care Hospital & School

Rummel Memorial Home

Sanford Health

Southeast Mental Health Institute

**United Cerebral Palsy** 

**University Physicians** 

### 21) Spearfish

Lookout Memorial Hospital

### 22) Sturgis

Sturgis Community Healthcare Center

### 23) Tyndall

St. Michaels Hospital

### 24) Vermillion

Dakota Hospital Association

### 25) Viborg

Pioneer Memorial Hospital

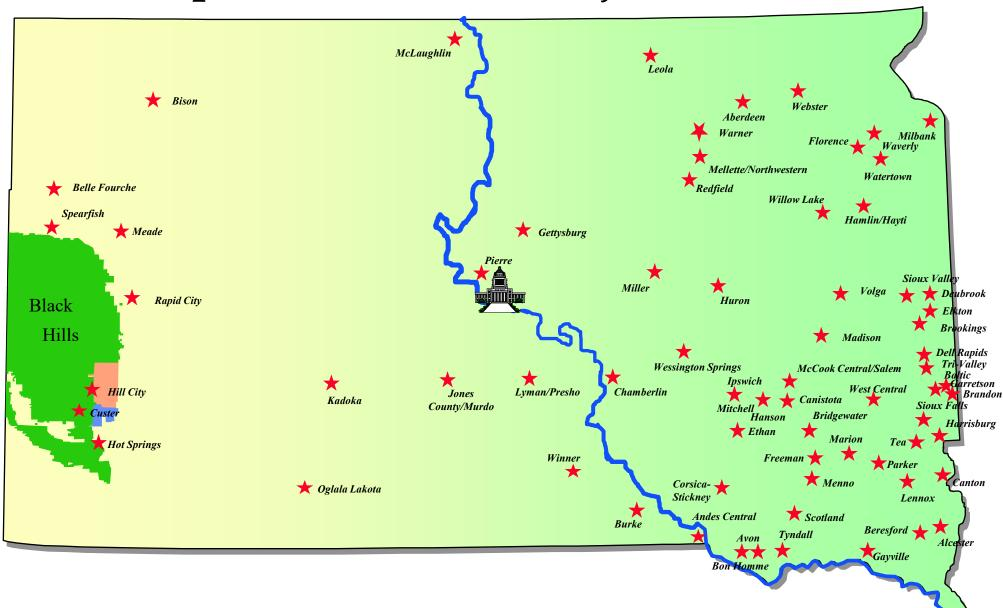
### 26) Watertown

Prairie Lakes Health Care Jenkins Methodist Home Prairie Crossings

### 27) Yankton

Avera Sacred Heart Hospital

# South Dakota Health and Educational Facilities Authority Map of Educational Projects Funded



1) Aberdeen

Aberdeen School District 6-1

2) Alcester

Alcester-Hudson School District 61-1

3) Andes Central

Andes Central School District 11-1

4) Avon

Avon School District 4-1

5) Baltic

Baltic School District 49-1

6) Belle Fourche

Belle Fourche School District 9-1

7) Beresford

Beresford School District 61-2

8) Bison

Bison School District 52-1

9) Brandon Valley

Brandon Valley School District 49-2

10) Bridgewater

Bridgewater-Emery School District 30-3

11) Brookings

**Brookings School District 05-1** 

12) Burke

Burke School District 26-2

13) Canistota

Canistota School District 43-1

14) Canton

Canton School District 41-1

15) Chamberlain

Chamberlain School District 07-1

16) Corsica/Stickney

Corsica-Stickney School District 23-3

17) Custer

Custer School District 16-1

18) Dell Rapids

Dell Rapids School District 49-3

19) Deubrook

Deubrook School District 05-6

20) Elkton

Elkton School District 5-3

21) Ethan

Ethan School District 17-1

22) Florence

Florence School District 14-1

23) Freeman

Freeman School District 33-1

24) Garretson

Garretson School District 49-4

25) Gayville

Gayville-Volin School District 63-1

26) Gettysburg

Gettysburg School District 53-1

27) Hamlin/Hayti

Hamlin School District 28-3

28) Hanson

Hanson School District 30-1

29) Harrisburg

Harrisburg School District 41-2

30) Hill City

Hill City School District 51-2

31) Hot Springs

Hot Springs School District 23-2

32) Huron

Huron School District 2-2

33) Ipswich

Ipswich School District 22-6

34) Jones County/Murdo

Jones County School District 37-3

35) Kadoka

Kadoka Area School District 35-2

36) Leola

Leola School District 44-2

37) Lennox

Lennox School District 41-4

38) Lyman/Presho

Lyman School District 42-1

39) Madison

Madison School District 39-2

40) Marion

Marion School District 60-3

41) McCook Central/Salem

McCook Central School District 43-7

42) McLaughlin

McLaughlin School District 15-2

43) Mellette/Northwestern

Mellette School District 56-7

44) Menno

Menno School District 33-2

45) Milbank

Milbank School District 25-4

46) Miller

Miller School Districft 29-4

47) Mitchell

Dakota Wesleyan University Mitchell School District 17-2 Mitchell Technical Institute 48) Oglala Lakota

Oglala Lakota School District 65-1

49) Parker

Parker School District 60-4

50) Pierre

Pierre School District 32-2

51) Rapid City

Rapid City Area School District 51-4 Western Dakota Technical Institute

52) Redfield

Redfield School District 56-4

53) Scotland

Scotland School District 4-3

54) Sioux Falls

Augustana University

Sioux Falls School District 49-5

Southeast Technical Institute

University of Sioux Falls

55) Sioux Valley

Sioux Valley School District 5-5

56) Spearfish

Spearfish School District 40-2

57) Sturgis

Meade School District 46-1

58) Tea

Tea School District 41-5

59) Tri-Valley

Tri-Valley School District 49-6

60) Watertown

Watertown School District 14-4

Lake Area Technical Institute

61) Tyndall

Bon Homme School District 04-2

62) Warner

Warner School District 6-5

63) Waverly

Waverly School District 14-5

64) Webster

Webster Area School District 18-5

65) Wessington Springs

Wessington Springs School District 36-2

66) West Central/Hartford

West Central School District 49-7

67) Willow Lake

Willow Lake School District 12-3

68) Winner

Winner School District 59-2

### SOUTH DAKOTA HEALTH AND EDUCATIONAL FACILITIES AUTHORITY SCHEDULE OF PROJECTS FINANCED AS OF NOVEMBER 10, 2021

<u>Series</u>	<u>Dated</u>	Amount Issued
Augustana College, Series 1972A(2)	November 1, 1972	\$ 350,000
St. Joseph Hospital, Series 1973A(2)	January 1, 1973	2,045,000
St. Joseph Hospital, Series 1973B(2)	January 1, 1973	730,000
McKennan Hospital, Series 1973A(2)	April 1, 1973	15,250,000
McKennan Hospital, Series 1973B(2)	April 1, 1973	1,250,000
Rapid City Regional Hospital,		
Series 1976(2)	September 1, 1976	21,700,000
McKennan Hospital, Series 1976C(2)	November 1, 1976	1,060,000
Sioux Valley Hospital, Series 1976(2)	November 1, 1976	25,600,000
St. Luke's Hospital, Series 1977(2)	March 1, 1977	7,400,000
Maryhouse Nursing Home, Series 1977A		
& B(2)	March 1, 1977	780,000
Pioneer Memorial Hospital, Series 1977(2)	May 1, 1977	315,000
Rapid City Regional Hospital Note,		
1978(2)	May 4, 1978	595,000
McKennan Hospital, Series 1978(2)	August 1, 1978	15,535,000
St. Mary's Hospital Note, 1978(2)	August 15, 1978	93,000
St. Mary's Hospital, Series 1979(2)	July 1, 1979	6,300,000
Crippled Children's Hospital & School,		
Series 1979(2)	July 1, 1979	5,275,000
Sacred Heart Hospital Collateralized		
Trust Notes, 1979(2)	September 5, 1979	3,000,000
Augustana College Note, 1980(2)	May 30, 1980	500,000
Sacred Heart Hospital, Series 1980(2)	August 1, 1980	14,900,000
St. Mary's Hospital Note, 1980(2)	August 15, 1980	500,000
St. Mary's Hospital Note, 1981(2)	February 24, 1981	115,000
Augustana College, Series 1981(2)	April 1, 1981	2,200,000
Crippled Children's Hospital & School,		
Series 1981(2)	April 1, 1981	700,000
McKennan Hospital, Series 1981(2)	May 1, 1981	36,970,000
St. Mary's Hospital Note, 1981(2)	August 1, 1981	175,000
St. Luke's Hospital, Series 1981(2)	October 1, 1981	1,385,000
St. Joseph's Hospital Note, 1981(2)	November 1, 1981	175,000
St. Joseph Hospital Note, 1981(2)	December 16, 1981	340,000
St. Luke's Hospital Note, 1982(2)	April 16, 1982	278,000
Western Dakota Vocational Technical		
Foundation, Series 1982(2)	June 1, 1982	400,000
Health Education Assistance Loan,		
Series 1982A(2)	November 10, 1982	4,840,000

<u>Series</u>	<b>Dated</b>	Amount <u>Issued</u>
Equipment Financing Program, Series	<u>Dateu</u>	<u>issueu</u>
1982A(2)	December 1, 1982	19,070,000
Rapid City Regional Hospital, Series	2000moor 1, 1902	15,070,000
1982(2)	December 1, 1982	18,255,000
Sioux Valley Hospital, Series 1982(2)	December 1, 1982	11,920,000
Augustana College, Series 1983(2)	April 1, 1983	2,200,000
Crippled Children's Hospital & School	1	
Note, 1983(2)	July 6, 1983	100,000
Platte Community Memorial Hospital	-	
Note, 1983(2)	September 14, 1983	70,000
St. Michael's Hospital Note, 1983(2)	September 14, 1983	250,000
St. Benedict Hospital Note, 1983(2)	September 14, 1983	175,000
Pioneer Memorial Hospital, Series 1984(2)	January 1, 1984	200,000
St. Joseph Hospital Note, 1984(2)	January 13, 1984	198,242
Rapid City Regional Hospital,		
Series 1984(2)	March 1, 1984	37,370,000
Black Hills Rehabilitation Hospital,		
Series 1984(2)	March 1, 1984	5,050,000
Sioux Valley Hospital, Series 1984(2)	May 1, 1984	10,000,000
Northern Hills General Hospital, 1984(2)	August 15, 1984	355,000
Health Education Assistance Loan,		
Series 1984(2)	November 30, 1984	6,000,000
United Cerebral Palsy Note, 1985(2)	January 5, 1985	400,000
McKennan Hospital, Series 1985A(2)	February 1, 1985	40,855,000
McKennan Hospital Note, 1985(2)	May 31, 1985	1,780,000
McKennan Hospital, Series 1985B(2)	May 15, 1985	11,120,000
Pooled Loan Program, Series 1985A(2)	July 15, 1985	45,000,000
Sacred Heart Hospital, Series 1985(2)	December 1, 1985	15,075,000
Northeastern Mental Health Center,	D 1 15 1005	600,000
Series 1985(2)	December 15, 1985	600,000
School District Tax Anticipation		
Promissory Note Program,	August 14 1006	55 125 000
Series 1986(2) St. Joseph Hospital Note, 1986(2)	August 14, 1986 August 22, 1986	55,135,000 400,000
Sioux Falls College, Series 1986(2)	November 19, 1986	1,225,000
Westhills Village Retirement Community,	November 19, 1900	1,223,000
Series 1986(2)	December 15, 1986	10,550,000
Bethany Lutheran Home for the Aged,	December 13, 1700	10,550,000
Series 1987(2)	April 1, 1987	1,190,000
School District Cash Flow Financing	71pm 1, 1907	1,170,000
Promissory Note Program,		
Series 1987A(2)	June 30, 1987	33,225,000
Rummel Memorial Home, Inc., Series 1987	August 1, 1987	700,000
School District Cash Flow Financing	1100001, 1707	, 00,000
Promissory Note Program,		
Series 1987B(2)	August 1, 1987	6,485,000
` '	<i>U</i> ,	-,,-

Coming	Datad	Amount
<u>Series</u> Vocational Education Program	<u>Dated</u>	<u>Issued</u>
Revenue Bonds, Series 1987(2)	September 1, 1987	5,595,000
St. Mary's Hospital, Series 1988(2)	March 1, 1988	2,000,000
Health Education Assistance Loan	Maich 1, 1966	2,000,000
Program Note, 1988(2)	March 31, 1988	4,500,000
Sioux Valley Hospital Note, 1988(2)	April 25, 1988	8,110,000
St. Luke's Hospital, Series 1988A(2)	May 3, 1988	10,000,000
McKennan Hospital, Series 1988A(2)	June 1, 1988	12,000,000
School District Cash Flow Financing	June 1, 1700	12,000,000
Program, Series 1988(2)	July 13, 1988	32,945,000
Vocational Education Program,	July 13, 1700	32,743,000
Series 1988(2)	August 1, 1988	11,120,000
St. Luke's Midland Regional Medical	71 <b>ugu</b> st 1, 1700	11,120,000
Center, Series 1988(2)	September 1, 1988	17,200,000
Sioux Valley Hospital, Series 1989(2)	January 15, 1989	54,000,000
School District Capital Outlay Lease	Junuary 15, 1767	31,000,000
Program, Series 1989A(2)	February 15, 1989	1,485,000
School District Capital Outlay Lease	1001441 15, 1707	1,103,000
Program, Series 1989B(2)	February 15, 1989	8,650,000
McKennan Hospital, Series 1989A(2)	April 1, 1989	68,450,000
Prince of Peace Retirement Community	71pm 1, 1707	00,150,000
Inc., Series 1989B(2)	April 1, 1989	8,700,000
Sioux Falls School District No. 49-5,	71pm 1, 1909	0,700,000
1989 Lease(2)	April 20, 1989	2,168,000
School District Cash Flow Financing	11piii 20, 1909	2,100,000
Program, Series 1989(2)	July 11, 1989	34,990,000
School District Capital Outlay Lease	July 11, 1707	31,550,000
Program, Series 1989C(2)	October 1, 1989	4,575,000
Rapid City Regional Hospital,	00000011,1707	1,575,000
Series 1989(2)	December 1, 1989	52,180,000
Southeastern Mental Health Center,	<b>December 1, 1909</b>	32,100,000
Series 1990(2)	May 1, 1990	970,000
Vocational Education Program,	1,1ay 1, 1,50	770,000
Series 1990(2)	June 1, 1990	1,315,000
Dakota Wesleyan University, Series 1990(2	June 1, 1990	800,000
Dakota Hospital Association,		
Series 1990(2)	June 26, 1990	275,000
McKennan Hospital, Series 1990(2)	July 1, 1990	32,836,717
School District Cash Flow Financing		2_,020,
Program, Series 1990(2)	July 12, 1990	28,390,000
Sioux Falls School District No. 49-5,	, , , , , , , , , , , , , , , , , , ,	-,,
Series 1990(2)	August 9, 1990	3,844,858
School District Capital Outlay Lease		2,3,030
Program, Series 1990A(2)	December 20, 1990	1,220,000
Community Disabilities Services,	20, 1000	1,220,000
Series 1991(2)	May 1, 1991	1,525,000
		1,2 =2,300

<u>Series</u>	<u>Dated</u>	Amount <u>Issued</u>
Hill City School District No. 51-2,		
Series 1991A(2)	May 16, 1991	400,000
Sioux Valley Hospital,		
Series 1991(2)	June 1, 1991	34,300,000
Milbank School District No. 25-4,		
Series 1991B(2)	June 12, 1991	810,000
Health Education Assistance Loan		
Program Note, Series 1991(2)	June 12, 1991	1,500,000
Augustana College Association,		
Series 1991(2)	June 13, 1991	550,000
School District Cash Flow Financing		
Program, Series 1991(2)	July 9, 1991	35,265,000
Black Hills Workshop and Training		
Center, Inc., Series 1991(2)	August 1, 1991	2,270,000
St. Luke's Midland Regional Medical		
Center, Series 1991(2)	August 1, 1991	34,685,000
St. Joseph Hospital, Series 1991(2)	August 1, 1991	3,210,000
McKennan Hospital, Series 1991(2)	August 1, 1991	3,690,000
East Dakota Cooperative Educational		
Service Unit, Series 1991(2)	August 1, 1991	275,000
Hot Springs School District No. 23-2,		
Series 1991C(2)	October 8, 1991	350,000
Queen of Peace Hospital, Series 1992(2)	March 1, 1992	14,698,145
Miller School District No. 29-1,		
Series 1992A(2)	March 24, 1992	1,900,000
East Dakota Cooperative Educational		
Service Unit, Series 1992(2)	April 1, 1992	275,000
Prairie Lakes Health Care Center,		
Series 1992(2)	May 1, 1992	24,000,000
School District Cash Flow Financing		
Program, Series 1992(2)	July 14, 1992	40,670,000
Mitchell School District, No. 17-2,		
Series 1992B(2)	July 14, 1992	4,140,000
Rapid City Regional Hospital,		
Series 1992(2)	August 1, 1992	54,835,000
St. Mary's Healthcare Center,		
Series 1992(2)	August 1, 1992	7,190,000
East Dakota Cooperative Educational		
Service Unit, Series 1992B(2)	September 1, 1992	275,000
Sioux Valley Hospital, Series 1992A(2)	November 18, 1992	16,500,000
Dakota Wesleyan University, Series 1992(2	November 25, 1992	5,180,000
Vocational Education Program,	D 1 15 1005	0.505.000
Series 1992(2)	December 15, 1992	8,785,000
Mitchell School District, No. 17-2,	1 10 1000	050.000
Series 1993A(2)	January 13, 1993	850,000

S	D-4-d	Amount
Series Webster School District, No. 18-4,	<u>Dated</u>	<u>Issued</u>
Series 1993B(2)	January 13, 1993	920,000
School District Cash Flow Financing	Junuary 13, 1773	720,000
Program, Series 1993(2)	June 29, 1993	44,315,000
Vocational Education Program,		, , ,
Series 1993A(2)	August 1, 1993	6,950,000
Series 1993B(2)	August 1, 1993	2,830,000
Jenkins Methodist Home, Series 1993(2)	August 1, 1993	4,880,000
Prince of Peace Retirement Community,	,	
Inc., Series 1993(2)	September 1, 1993	9,165,000
Bon Homme School District, No. 04-2,	•	
Series 1993C(2)	October 26, 1993	1,240,000
East Dakota Cooperative Educational		
Service Unit, Series 1993(2)	November 1, 1993	175,000
Westhills Village Retirement Community,		
Series 1993(2)	December 1, 1993	13,095,000
Sioux Valley Hospital, Series 1993(2)	December 15, 1993	24,000,000
St. Luke's Midland Regional Medical		
Center, Note 1994(2)	February 23, 1994	2,266,055
Avon School District, No. 04-1,		
Series 1994A(2)	March 9, 1994	750,000
Huron Regional Medical Center,		
Series 1994(2)	April 1, 1994	11,315,000
Mitchell School District, No. 17-2,		
Series 1994B(2)	April 13, 1994	1,400,000
Winner School District, No. 59-2,		
Series 1994C(2)	May 26, 1994	2,695,000
Marion School District, No. 60-3,		
Series 1994D(2)	June 1, 1994	650,000
School District Cash Flow Financing		
Program, Series 1994(2)	July 14, 1994	32,755,000
Belle Fourche School District, No. 09-1,		
Series 1994E(2)	July 25, 1994	750,000
Rummel Memorial Home, Inc., Series 1994	September 1, 1994	600,000
Northwestern School District, No. 56-3,		
Series 1994F(2)	November 3, 1994	1,500,000
McKennan Hospital, Series 1994(2)	January 12, 1995	28,000,000
University of Sioux Falls, Series 1995(2)	March 1, 1995	1,520,000
Spearfish School District, No. 40-2,		
Series 1995A(2)	July 13, 1995	700,000
Lennox School District, No. 41-4,		
Series 1995B(2)	July 13, 1995	1,685,000
School District Cash Flow Financing	• • • • • •	
Program, Series 1995(2)	July 18, 1995	32,795,000
McKennan Hospital, Series 1996(2)	May 1, 1996	29,715,000

<u>Series</u>	<u>Dated</u>	Amount <u>Issued</u>
St. Luke's Midland Regional Medical		
Center, Series 1996(2)	May 1, 1996	8,140,000
Parker School District, No. 60-4,		
Series 1996A(2)	May 16, 1996	1,500,000
School District Cash Flow Financing		
Program, Series 1996(2)	July 18, 1996	24,040,000
Pioneer Memorial Hospital, Series 1996(2)	November 1, 1996	3,045,000
Sioux Valley Hospital,		
Series 1997(2)	July 1, 1997	14,105,000
Canton-Inwood Memorial Hospital,		
Series 1997(2)	July 1, 1997	2,735,000
Mid-Dakota Hospital Association,		
Series 1997(2)	July 1, 1997	2,085,000
Chamberlain Home for the Elderly,		
Inc., Series 1997(2)	July 1, 1997	615,000
Dakota Hospital Association,		
Series 1997	July 1, 1997	6,110,000
University Physicians, Series 1997	July 1, 1997	4,885,000
School District Cash Flow Financing		
Program, Series 1997(2)	July 1, 1997	12,180,000
Vocational Education Program,		
Series 1997(2)	December 1, 1997	10,365,000
Pioneer Memorial Hospital, Series 1998(2)	February 1, 1998	400,000
Northwestern School District, No. 56-3,		
Series 1998A(2)	March 17, 1998	1,150,000
Prairie Lakes Health Care System,		
Series 1998(2)	March 26, 1998	14,840,000
Rapid City Regional Hospital,		
Series 1998(2)	April 1, 1998	78,405,000
Vocational Education Program,		
Series 1998A(2)	May 1, 1998	4,705,000
Mitchell School District, No. 17-2,		
Series 1998B(2)	June 15, 1998	5,960,000
School District Cash Flow Financing		
Program, Series 1998 (2)	August 4, 1998	4,795,000
Avera McKennan		
Series 1998(2)	September 1, 1998	20,600,000
Miller School District, No. 29-1,		
Series 1998C(2)	September 11, 1998	1,390,000
Belle Fourche School District, No. 09-1,		
Series 1998D(2)	October 8, 1998	3,450,000
Rapid City Regional Hospital,		
Series 1999(2)	June 3, 1999	14,880,000
Vocational Education Program,		
Series 1999(2)	July 1, 1999	7,135,000

<u>Series</u>	Dated	Amount <u>Issued</u>
Westhills Village Retirement Commu	· · · · · · · · · · · · · · · · · · ·	255444
Series 1999(2)	October 1, 1999	4,675,000
Prairie Crossings,		
Series 1999(2)	November 1, 1999	6,370,000
Children's Care Hospital and School,		
Series 1999(2)	November 1, 1999	9,315,000
University of Sioux Falls,		
Series 1999(2)	December 1, 1999	4,975,000
Sioux Valley Hospital,		
Series 2000(2)	February 29, 2000	30,000,000
Dells Area Health Center,		
Series 2000	February 29, 2000	5,100,000
Avera McKennan,		
Series 2000(2)	March 1, 2000	11,917,080
Avera St. Luke's,		
Series 2000(2)	March 1, 2000	6,168,465
Avera Queen of Peace,	1. 1. 1. 2000	0.050.455
Series 2000(2)	March 1, 2000	9,259,455
Hot Springs School District, No. 23-2		2 000 000
Series 2000A(2)	September 26, 2000	2,000,000
Rapid City Regional Hospital,	A:1 1 2001	20.750.000
Series 2001(2)	April 1, 2001	39,750,000
Sioux Valley Hospital, Series 2001A(2)	April 26, 2001	40,000,000
Sioux Valley Hospital,	April 26, 2001	40,000,000
Series 2001B(2)	June 26, 2001	5,975,000
Sioux Valley Hospital,	June 20, 2001	3,773,000
Series 2001C	June 26, 2001	30,000,000
Sioux Valley Hospital,	Julie 20, 2001	30,000,000
Series 2001D(2)	June 26, 2001	31,835,000
Sioux Valley Hospital,	5 WHO 20, 2001	21,022,000
Series 2001E(2)	September 1, 2001	40,430,000
University of Sioux Falls,	1	, ,
Series 2001(2)	December 6, 2001	3,700,000
Sioux Valley Hospital,		
Series 2002A(2)	March 28, 2002	25,310,000
Avera McKennan,		
Series 2002(2)	April 11, 2002	21,677,832
Avera St. Luke's,		
Series 2002(2)	April 11, 2002	22,941,776
Avera Sacred Heart,		
Series 2002(2)	April 11, 2002	15,000,392
Sioux Valley Hospital,		
Series 2002B(2)	June 1, 2002	14,350,000
Prairie Lakes Health Care System,		
Series 2002(2)	October 1, 2002	15,000,000

<u>Series</u>	<u>Dated</u>	Amount <u>Issued</u>
Westhills Village Retirement Community,		
Series 2003(2)	March 1, 2003	11,790,000
Rapid City Regional Hospital,		
Series 2003(2)	April 1, 2003	60,000,000
Avera McKennan,	3.6 40 2004	24.250.540
Series 2004(2)	May 18, 2004	31,360,610
Avera Queen of Peace,	M 10 2004	11 752 754
Series 2004(2)	May 18, 2004	11,753,754
Avera St. Luke's,	May 19 2004	15 705 626
Series 2004(2) Sioux Valley Hospital,	May 18, 2004	15,795,636
Series 2004A(2)	September 1, 2004	52,000,000
Sioux Valley Hospital,	September 1, 2004	32,000,000
Series 2004B	September 14, 2004	18,000,000
Vocational Education Program,	September 11, 2001	10,000,000
Series 2004(2)	December 30, 2004	6,265,000
University of Sioux Falls,		-,,
Series 2005(2)	February 23, 2005	6,000,000
Huron Regional Medical Center,	•	
Series 2005(2)	January 6, 2006	5,225,000
Avera Health Systems,		
Series 2006(2)	June 22, 2006	61,075,000
Westhills Village Retirement Community,		
Series 2006(2)	July 1, 2006	12,055,000
Children's Care Hospital and School,		
Series 2007(2)	March 29, 2007	8,705,000
Sanford Health Systems,		
Series 2007(2)	April 15, 2007	72,755,000
Prairie Crossings,	1 14 2007	4.115.000
Series 2007(2)	April 16, 2007	4,115,000
Vocational Education Program,	N 1 0 0007	0.005.000
Series 2007(2)	November 8, 2007	8,805,000
Avera McKennan, Series 2007(2)	December 6, 2007	6,400,000
Avera Health System,	December 0, 2007	0,400,000
Series 2008A(2)	June 18, 2008	139,205,000
Series 2008B(2)	June 18, 2008	50,320,000
Avera Health System,	June 10, 2000	30,320,000
Series 2008C(2)	July 1, 2008	61,495,000
Rapid City Regional Hospital,	oury 1, 2000	01,120,000
Series 2008(2)	August 14, 2008	67,465,000
Vocational Education Program,	<i>y</i> , , , , , , , , , , , , , , , , , , ,	, ,,,,,,,,,,,,,,,,,,,,,,,,,,,,,,,,,,,,,
Series 2008(2)	September 16, 2008	19,465,000
Sanford Health System,	-	
Series 2009(2)	September 10, 2009	70,565,000

<u>Series</u>	<u>Dated</u>	Amount <u>Issued</u>
University of Sioux Falls,		
Series 2010A(2)	May 28, 2010	5,600,000
University of Sioux Falls,		
Series 2010B(2)	May 28, 2010	4,000,000
University of Sioux Falls,		
Series 2010C(2)	May 28, 2010	2,000,000
University of Sioux Falls,		
Series 2010D(2)	May 28, 2010	2,000,000
University of Sioux Falls,		
Series 2010E(2)	May 28, 2010	4,400,000
Vocational Education Program,		
Series 2010A Taxable		
Build America Bonds(2)	July 2, 2010	17,135,000
Vocational Education Program,		
Series 2010B Taxable Recovery		
Zone Economic Development Bonds(2)	July 2, 2010	6,455,000
Regional Health,	•	
Series 2010(1)	August 17, 2010	54,390,000
Vocational Education Program,		
Series 2010C Taxable		
Build America Bonds	November 9, 2010	12,605,000
Prairie Lakes Health Care System,	,	, ,
Series 2010(2)	December 8, 2010	20,685,000
Vocational Education Program,	,	,,,,,,,
Series 2011A	August 11, 2011	20,140,000
Regional Health,	1148450 11, 2011	20,110,000
Series 2011(1)	November 22, 2011	50,460,000
Vocational Education Program,	1101011001 22, 2011	20,100,000
Series 2012A	February 16, 2012	18,810,000
Sanford Health System,	10014417 10, 2012	10,010,000
Series 2012A	March 29, 2012	32,955,000
Series 2012B	March 29, 2012	33,230,000
Series 2012C Taxable	March 29, 2012	10,695,000
Avera Health System,	With 27, 2012	10,073,000
Series 2012A(1)	May 1, 2012	71,205,000
Series 2012B	May 1, 2012	131,265,000
Sanford Health System,	Way 1, 2012	131,203,000
Series 2012D	June 14, 2012	45,000,000
Westhills Village Retirement Community,	Julie 14, 2012	45,000,000
Series 2012(2)	June 5, 2012	15,665,000
Sanford Health System,	June 3, 2012	13,003,000
•	November 1 2012	120,000,000
Series 2012E	November 1, 2012	120,000,000
Vocational Education Program,	Inn. 17 2014	1 700 000
Series 2014A(2)	June 17, 2014	1,790,000
Avera Health System,	1 06 0014	E0 7E0 000
Series 2014	June 26, 2014	58,750,000

Caria	D-4-J	Amount
Series Sanford Hoolth System	<u>Dated</u>	<u>Issued</u>
Sanford Health System, Series 2014A	August 5, 2014	52,000,000
Westhills Village Retirement Community,	August 5, 2014	52,000,000
Series 2014	August 22, 2014	9,005,000
Sanford Health System,	August 22, 2014	7,003,000
Series 2014B	October 28, 2014	186,105,000
Regional Health System,	0000001 20, 2011	100,103,000
Series 2015(2)	January 27, 2015	67,210,000
Vocational Education Program,	vanuary 27, 2010	07,210,000
Series 2015A	February 5, 2015	20,590,000
Vocational Education Program,	<b>3</b> /	, ,
Series 2015B	March 5, 2015	16,050,000
Vocational Education Program,		
Series 2015C	April 16, 2015	17,320,000
Sanford Health Systems,	-	
Series 2015	October 21, 2015	176,315,000
Sanford Health Systems,		
Series 2016	October 28, 2016	50,000,000
Prairie Lakes,		
Series 2017	January 27, 2017	36,000,000
Westhills Village Retirement Community,		
Series 2017	February 1, 2017	16,970,000
Regional Health System,		
Series 2017	September 7, 2017	212,180,000
Avera Health,		
Series 2017	October 11, 2017	223,075,000
LifeScape,	N 1 1 2017	5 105 000
Series 2017	November 1, 2017	5,195,000
Avera Health,	N 1 12 2010	42.050.000
Series 2019A	November 13, 2019	43,850,000
Avera Health,	N	00.010.000
Series 2019B	November 13, 2019	99,810,000
University of Sioux Falls, Series 2020A	Fohmow 1 2020	7,000,000
University of Sioux Falls,	February 1, 2020	7,000,000
Series 2020B	February 1, 2020	6,500,000
University of Sioux Falls,	1 coluary 1, 2020	0,500,000
Series 2020C	February 1, 2020	3,000,000
University of Sioux Falls,	reducity 1, 2020	3,000,000
Series 2020D	February 1, 2020	1,500,000
Monument Health	1 cordary 1, 2020	1,500,000
Series 2020A	October 27, 2020	127,620,000
Monument Health	0000001 27, 2020	127,020,000
Series 2020B	October 27, 2020	26,285,000
Westhills Village Retirement Community,	,	, ,
Series 2021	June 24, 2021	14,250,000
Total amount of bond issues		\$ 5,069,768,017
		<u> </u>
Total number of bond issues		<u>255</u>

- (1) Issue has been advance refunded.
- (2) Debt has been retired.

### SOUTH DAKOTA HEALTH AND EDUCATIONAL FACILITIES AUTHORITY SCHEDULE OF ASSISTED PROJECTS FINANCED AS OF NOVEMBER 16, 2020

110 01 110	<b>A</b> 4	
<u>Series</u>	<b>Dated</b>	Amount <u>Assisted</u>
St. Ann's Corporation,		
Series 1988(2)	July 28, 1988	\$ 945,000
St. Benedict Hospital,	<b>3</b>	
Series 1988(2)	December 1, 1988	1,400,000
St. Joseph Hospital,		
Series 1988(2)	November 16, 1988	765,000
St. Michael's Hospital,		
Series 1989(2)	October 25, 1989	210,000
United Cerebral Palsy,		
Series 1989(2)	December 27, 1989	385,000
Bethel Lutheran Home,		
Series 1990(2)	May 31, 1990	600,000
Baptist Hospital,		
Series 1991(2)	April 1, 1991	2,500,000
Every Citizen Counts Organization, Inc.,		
Series 1991(2)	July 3, 1991	350,000
Marshall County Memorial Hospital,		
Series 1991(2)	August 20, 1991	177,000
Dakota Hospital,		
Series 1991(2)	December 31, 1991	1,500,000
St. Benedict Hospital,		
Series 1992(2)	March 1, 1992	199,000
Bethel Lutheran Nursing Home,		
Series 1992(2)	May 26, 1992	400,000
Hand County Memorial Hospital,		
Series 1993(2)	March 15, 1993	1,100,000
St. Benedict Hospital,		
Series 1993(2)	October 15, 1993	1,200,000
Sun Dial Manor,		
Series 1994(2)	April 4, 1994	670,000
Dell Rapids Community Hospital,		
Series 1995(2)	September 6, 1995	1,250,000
Queen of Peace Hospital,		
Series 1995(2)	December 13, 1995	750,000
Bethesda of Aberdeen,		
Series 1996(2)	April 16, 1996	4,000,000

<u>Series</u>	<u>Dated</u>	Amount <u>Assisted</u>
Bethesda Home for the Aged,		
Series 1996(2)	April 17, 1996	1,830,000
Eastern Star of SD,		
Series 1996(2)	April 18, 1996	850,000
Bethel Lutheran Home,		
Series 1996(2)	September 26, 1996	1,300,000
Freeman Community Hospital and Nursing Home,		
Series 1996(2)	October 10, 1996	300,000
St. Benedict Health Center,		
Series 1997(2)	April 10, 1997	610,000
Hand County Memorial Hospital,		
Series 1997(2)	October 15, 1997	700,000
Platte Community Memorial Hospital,		
Series 1997(2)	December 5, 1997	249,500
Queen of Peace Hospital,		
Series 1997(2)	December 29, 1997	800,000
Bethesda Home of Aberdeen,		
Series 1999(2)	October 14, 1999	1,200,000
Avera St. Michael's Hospital Inc.,		
Series 2000(2)	February 23, 2000	1,435,000
Avera St. Benedict Health Center,		
Series 2001(2)	December 28, 2001	600,000
Avera St. Benedict Health Center,		
Series 2003(2)	November 4, 2003	500,000
Avera St. Benedict Health Center,		
Series 2005(2)	May 10, 2005	2,500,000
Children's Care Hospital & School,		
Series 2005(2)	October 14, 2005	2,900,000
Freeman Regional Health Services,		
Series 2006	September 29, 2006	750,000
Bethesda Home of Aberdeen,		
Series 2008(2)	February 1, 2008	2,000,000
United Retirement Center,		
Series 2011	July 15, 2011	6,622,000
Bethel Lutheran Home,		
Series 2012	June 6, 2012	1,400,000
Total amount of assisted bond issues		<u>\$ 44,947,500</u>
Total number of assisted bond issues		<u>36</u>

### (2) Debt has been retired.